

## **SPECIFICATIONS**

#### **GENERAL**

Self-contained, wall hung electric refrigerated water cooler. Chilling capacity of 50° F drinking water, based upon 80° F inlet water and 90° F

Models EZS-4 and EZS-8 have self-closing Easy-Touch Controls on front and both right and left sides.

Models EZ-4 and EZ-8 each have self-closing Easy-Touch Controls on the front only.

All models have a hooded stream projector with Easy-Touch Controls that require less than 3 pounds of force to activate. Patented\* valve with built-in flow regulator provide constant stream from 20 to 105 P.S.I. water pressure. Bubbler orifice fully protected to meet all sanitary

Non-pressurized stainless steel cooling tank is standard. Non-pressurized water tank is located after bubbler valve, so that tank is subject to line pressure only when Easy-Touch Control is pressed.

#### ADA COMPLIANT

These Water Coolers comply with the requirements of A.D.A. (Americans with Disabilities Act) when properly installed. Also meets the guidelines for children's environments providing the floor to orifice height is 30" or less and proper clear floor space is provided for parallel approach. (Based on Architectural and Transportation Barriers Compliance Board final ruling.) Check Local and State Codes.

#### NO LEAD DESIGN

These Water Coolers are certified to be lead-free as defined by the Safe Drinking Water Act. Elkay Water Coolers are manufactured with a waterway system utilizing copper components and completely lead-free material. These waterways have no lead because all lead materials, such as leaded brass, have been removed. All joints are brazed using silver solder only. No lead solder is permitted. A strainer with an easily cleanable screen is provided to allow trapping and convenient removal of water born particulate of 140 microns and larger prior to their entry into the water cooler.

#### **ANSI/NSF61 COMPLIANT**



These water coolers are Classified by Underwriters Laboratories Inc. in accordance with **ANSI/NSF61**, **Section 9-1997b**.

#### **CAPACITIES CHART**

		**GPH of 50°F Drinking Water Room Temperature °F				Rated	Full Load	†Glass Filler	Ship Wt.
Model	Base								
Number	Rate	70°F	80°F	90°F	100°F	Watts	Amps	Option	Lbs.
EZS-4	4.0	5.0	4.4	4.0	3.5	325	3.7	YES	56
EZS-8	8.0	9.6	8.8	8.0	7.2	325	3.7	YES	56
EZ-4	4.0	5.0	4.4	4.0	3.5	325	3.7	YES	56
EZ-8	8.0	9.6	8.8	8.0	7.2	325	3.7	YES	56

<sup>\*\*</sup>Based on 80°F inlet water temperature.

Rated watts shown are based on operational (run) time, in accordance with ARI Standard 1010 conditions. Specific applications will determine the actual watts consumed per hour. Watts consumed will be based on number of people served per hour (usage), ambient temperatures, and inlet water temperature.

### **COOLING SYSTEM**

Motor Compressor: Hermetically sealed, reciprocating type, 115VAC, 60 Hertz single phase. Sealed in lifetime oil supply. Equipped with electric cord and three prong molded rubber plug (domestic models).

Condenser: Fan cooled, copper tube with aluminum fins. Fan motor is permanently lubricated.





Cooling Unit: Combination tube-tank type. Self cleansing. Tube portion is continuous coil of copper tubing. Tank is stainless steel. Fully insulated with EPS foam which meets Underwriters Laboratories requirements for self-extinguishing material.

Refrigerant Control: Refrigerant HFC-134a is controlled by accurately calibrated capillary tube for positively trouble-free operation.

Temperature Control: Enclosed adjustable thermostat is factory pre-set. Requires no adjustment other than for altitude requirements. Easily accessible.

#### CONSTRUCTION

Frame: Galvanized structural steel chassis supports refrigeration system and fastens to wall. Provides increased structural integrity and rigidity to cooler.

Stainless Steel Basin: One piece polished to a uniform Elkay bright luster finish. Basin has integral drain grid, embossed bubbler pad. No exposed fasteners.

Flexi-Guard® Safety Bubbler: Flexes on impact to help prevent accidental injuries. Keyed into position to prevent rotation. Anti-sweat. Meets UL requirements and all sanitary codes.

**Upper Shroud:** Contoured shock-absorbing, provides additional protection against accidental injury. No exposed fasteners.

Lower Shroud: One piece easy to remove and replace. Allows access to internal components from three sides.

Cabinet: Cabinet design allows for flush to wall mounting. No recess space is required.

Color Selection: Unless otherwise specified cabinet is two-tone gray upper shroud with textured gray lower shroud. Stainless Steel lower shroud available at extra cost.

5 Year Limited Warranty on the refrigeration system of the unit. Electrical components and water system are warranted for 12 months from date of installation. Sample Certificate available on request.

Elkay Pressure-Type Water Coolers are designed to operate on 20 psi to 105 psi supply line pressure. If inlet pressure is above 105 psi, a pressure regulator must be installed in the supply line. Any damage caused by reason of connecting this product to supply line pressures lower than 20 psi or higher than 105 psi is not covered by the warranty.

Note: In keeping with our policy of continuing product improvement, Elkay reserves the right to change materials, design and specifications without notice.

Elkay Electric Air Cooled Water Coolers are listed by Underwriters Laboratories, approved by C.S.A., rated in accordance with A.R.I. Standard 1010 and meet all known federal and state plumbing codes.





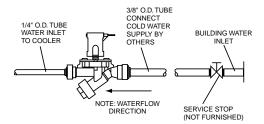


\* Patent #4,481,971

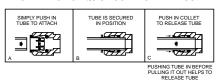
<sup>†</sup> Glass filler available at extra cost. Requires factory preparation to receive glass filler.



## ROUGH-IN DIMENSIONS



#### OPERATION OF QUICK CONNECT FITTINGS



OPEN SPACE ROUGH-IN DESIGN PERMITS NEW INSTALLATION OR REPLACEMENT OF EXISTING FOUNTAINS AND COOLERS WITH THIS ELKAY COOLER WHEN ROUGH-IN IS WITHIN THE OUTLINE SHOWN. WHEN THE COOLER IS MOUNTED AS SHOWN THE LOCATION AVAILABLE IS FROM 15" TO 21-11/16" FROM FLOOR AND 1-1/16" TO 7-1/4" FROM THE LEFT OF CENTERLINE. SPACE IS ALSO AVAILABLE FROM 21-11/16" TO 24-5/8" FROM FLOOR AND 2-3/4" TO 7-1/4" FROM THE LEFT OF CENTERLINE. ADDITIONAL SPACE IS ALSO AVAILABLE FROM 24-5/8" TO 26-11/16" FROM FLOOR AND 3-3/4" TO 7-1/4" FROM THE LEFT OF CENTERLINE. CONNECTIONS APPROACHING THE LIMITS OF THESE AREAS MAY BE RESTRICTED AND SHOULD ONLY BE CONSIDERED FOR USE UNTIL AFTER AN EXAMINATION OF THE COOLER HAS BEEN MADE.

# INSTALLER PLEASE NOTE: IMPORTANT

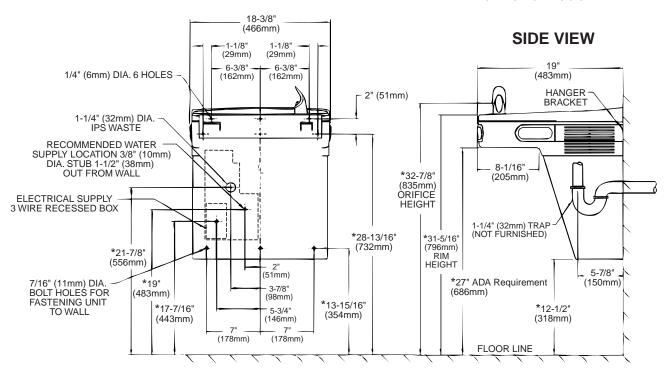
THIS WATER COOLER HAS BEEN DESIGNED AND BUILT TO PROVIDE WATER TO THE USER WHICH HAS NOT BEEN ALTERED BY MATERIALS IN THE COOLER WATER WAYS.

THE GROUNDING OF ELECTRICAL EQUIPMENT SUCH AS TELEPHONE, COMPUTERS, ETC., TO WATER LINES IS A COMMON PROCEDURE. THIS GROUNDING MAY BE IN THE BUILDING BUT MAY ALSO OCCUR AWAY FROM THE BUILDING. THIS GROUNDING CAN CAUSE ELECTRICAL FEEDBACK INTO A WATER COOLER CREATING AN ELECTROLYSIS WHICH CREATES A METALLIC TASTE OR CAUSES AN INCREASE IN THE METAL CONTENT OF THE WATER. THIS CONDITION IS AVOIDABLE BY INSTALLING THE COOLER USING THE PROPER MATERIALS AS SHOWN BELOW.

# NOTICE THIS WATER COOLER MUST BE CONNECTED TO THE WATER SUPPLY USING A DIELECTRIC COUPLING. THE COOLER IS FURNISHED WITH A NON-METALLIC STRAINER WHICH MEETS THIS REQUIREMENT.

THE DRAIN TRAP WHICH IS PROVIDED BY THE INSTALLER SHOULD ALSO BE PLASTIC TO COMPLETELY ISOLATE THE COOLER FROM THE BUILDING PLUMBING SYSTEM.

## **FRONT VIEW**



\*Reduce height by 3 inches for installations used primarily by children ages 12 and younger. Shall also have a minimum clear floor space 30" by 48" (760mm by 1220mm).

NOTE: INSURE PROPER VENTILATION BY MAINTAINING 6" (152mm) CLEARANCE FROM CABINET LOUVERS TO WALL ON EACH SIDE OF COOLER.